We make creating furniture in fabric or leather simple. In five easy steps you select your depth, frame, arm, cushion and base styles. Our skilled craftspeople will bring your design to life in short order. How easy is that?

### STEP 1

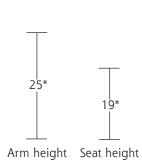
Choose Your Depth

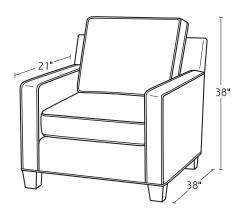
Your choice

## STEP 2

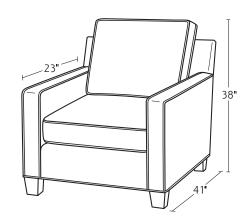
Choose Your Style (See reverse side)

Your choice





Standard Depth 38" LS Standard Depth Leather 38"

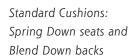


M Plush Depth 41" LM Plush Depth Leather 41"

#### STEP 3

Choose Your Arm & Seat Cushion

Your choice



NOTE: Arm choice determines overall width (see reverse side)



**CF** Cap 7" wide



**KF** Key 8" wide (chair 7")



CT Cap-T

KT Key-T 8" wide (chair 7")



**RF** Rolled 8" wide (chair 7")



**ET** English-T 6" wide



TT Track-T 5" wide



RT Rolled-T 8" wide (chair 7")



**PF** Pleated 8" wide (chair 7")



**WF** Wide Track 8" wide



SF Sock 8" wide (chair 7")



**PT** Pleated-T 8" wide (chair 7")



**WT** Wide Track-T 8" wide



**ST** Sock-T 8" wide (chair 7")

### STEP 4

Choose Your Back Cushion

Your choice



**NF** Notched

5" wide

1 Square Boxed-T



**EF** English

6" wide

2 Square Boxed



3 Round Boxed-T



4 Knife Edge-T



5 Bed Pillow-T



6 Bed Pillow

## STEP 5

Choose Your Base

Your choice

A Tapered Leg 3" high





**B** Tall Tapered Leg 4" high



C Block Leg 1.5" high, 6" wide



D Large Block Leg 1.5" high, 8" wide



E Fluted Leg 1.5" high, 6" wide



F Large Fluted Leg 1.5" high, 8" wide



NOTE: Sleepers not available with base B or H (see reverse side)



**G** Bun Foot 3" high



H Turned Leg 5" high



Upholstered Base **ISB** Swivel Base



J Kick Pleat Skirt JSB Swivel Base



K Waterfall Skirt KSB Swivel Base

#### YOUR CUSTOM CHOICES STYLE NUMBER

(Leather) STEP 3 STEP 1 STEP 2 STEP 4 STEP 5

L if Depth Style No. Arm/Seat Back Base ordering **S**-38" Sofa, leather M - 41" Chair, etc.





MASSOUDFURNITURE.COM

Sofa shown:

# STEP 2 Choose Your Style

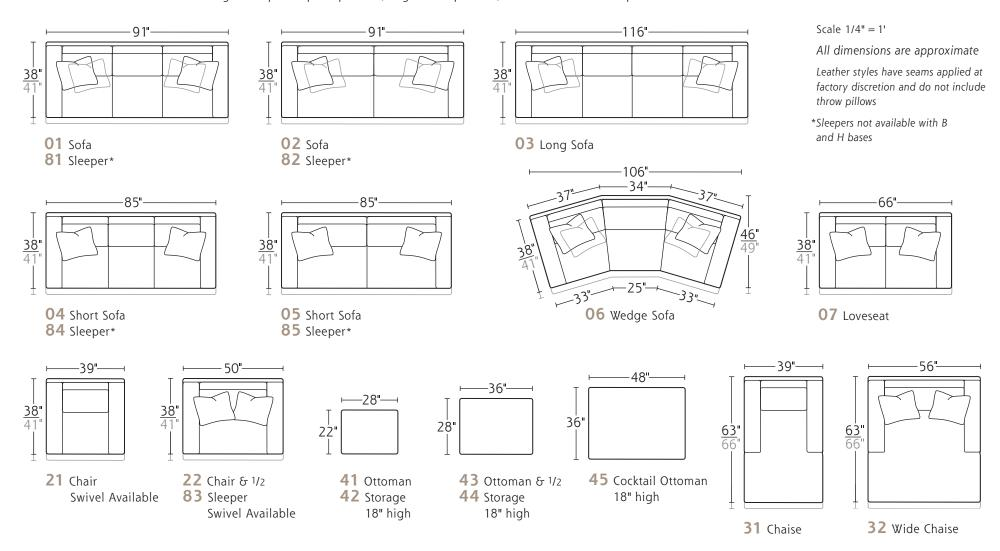
Standard depth 38" dimensions and 19" pillows shown in **BLACK**Overall d38 h38 Arm h25

Inside d21 Seat h19

M Plush depth 41" dimensions and extra 19" pillows shown in GRAY

Overall d41 h38 Arm h25 Inside d23 Seat h19 All pillows are 19" x 19"
Scale 1/4" = 1'
All dimensions are approximate

**FURNITURE STYLES** Drawings are based on an 8" wide track arm and also apply to key, pleated, rolled, and sock arm styles, except the 21 chair which is 2" less. Please deduct from the width of the following arm styles: cap –1" per arm; English – 2" per arm; notched and track – 3" per arm.



**SECTIONAL STYLES** Drawings are based on an 8" wide track arm and also apply to key, pleated, rolled, and sock arms. Please deduct from the width of the following arm styles: cap – 1" per arm; English – 2" per arm; notched and track – 3" per arm.

